

The power behind your spa's performance!





Flo-Master XP2e[™]

greater flow rates with overall energy efficiency

Optimized for your spa Highly efficient Excellent flow rates





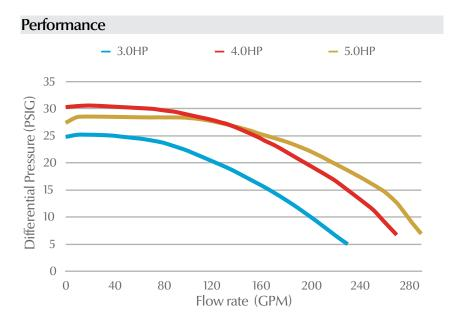




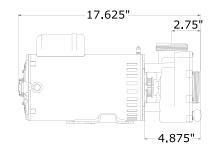
The Flo-Master XP2e pump, Gecko's energy conscious offering within its high performance spa pump line, is designed for heavily jetted spas requiring increased flow. The XP2e is calibrated specially for each spa model, so spa manufacturers can now offer improved overall performance and enhanced energy efficiency to their customers.

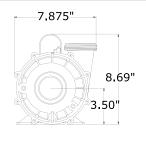
The XP2e pump fits within the same envelope as the original XP2 pump, yet provides greater flow than its predecessor, allowing spas to use more jets per pump.

Powerful, efficient, built for your spa



Dimensions





Specifications

Flo-Master XP2e Series, 60 Hz, 56 Frame

Dual-speed, 2″ intake & discharge						
Part No.	HP	Volts	Amp (High)	Amp (Low)	OP.HP	Hi-Flow GPM
05320761-2000	3.0	230	8.4	3.0	2.0	170
05334012-2040	4.0	230	12.0	3.9	3.0	230
05340009-5040	5.0	230	15.0	4.5	4.0	260

Every pump comes with 2 compression fittings & without cord.





450 des Canetons, Quebec City QC, G2E 5W6 Canada, 1.800.78.GECKO 9225 Stellar Court, Corona CA 92883 USA, 951.667.2000